Key Statistics

Leiston Saxmundham District (member)

02/01/2019 24	4/12/2019
---------------	-----------

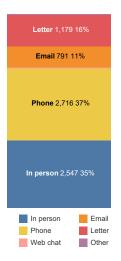


Summary

Clients	1,712
Quick client contacts	22
Issues	5,548
Activities	7,267
Cases	2,135
Outcomes	
Income gain	£38,531

Outcomes	
Income gain	£38,531
Re-imbursements, services, loans	£10,603
Debts written off	£758,695
Other	£3,168

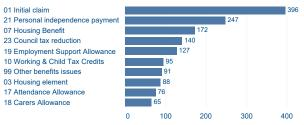
Channel



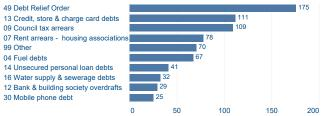
	Issues	Clients
Benefits & tax credits	1,214	488
Benefits Universal Credit	637	335
Consumer goods & services	187	120
Debt	953	299
Discrimination & Hate & GVA	20	15
Education	30	18
Employment	389	179
Financial services & capability	159	109
Health & community care	170	91
Housing	589	333
Immigration & asylum	27	20
Legal	234	161
Other	131	72
Relationships & family	471	256
Tax	65	48
Travel & transport	120	86
Utilities & communications	152	83
Grand Total	5,548	

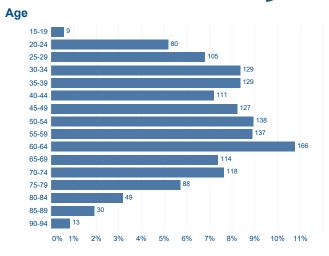
Top benefit issues

Issues



Top debt issues





Gender

	61%	39%
Female Male	Prefer different t	

Disability / Long-term health

8%	32%	59%
Disa	ibled g-term health condition	Not disabled/no health problems

Ethnicity

		97%	
White	Black	Other	
Asian	Mixed		