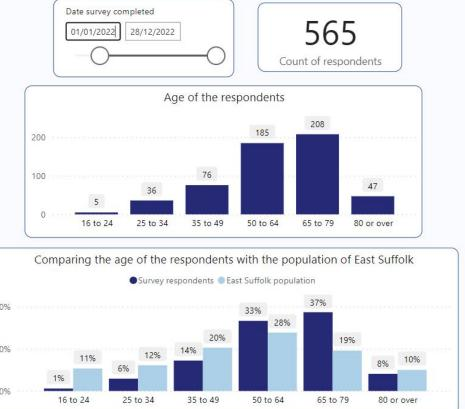
Residents survey: Finance Questions only

Contents (click the header to go to that page)

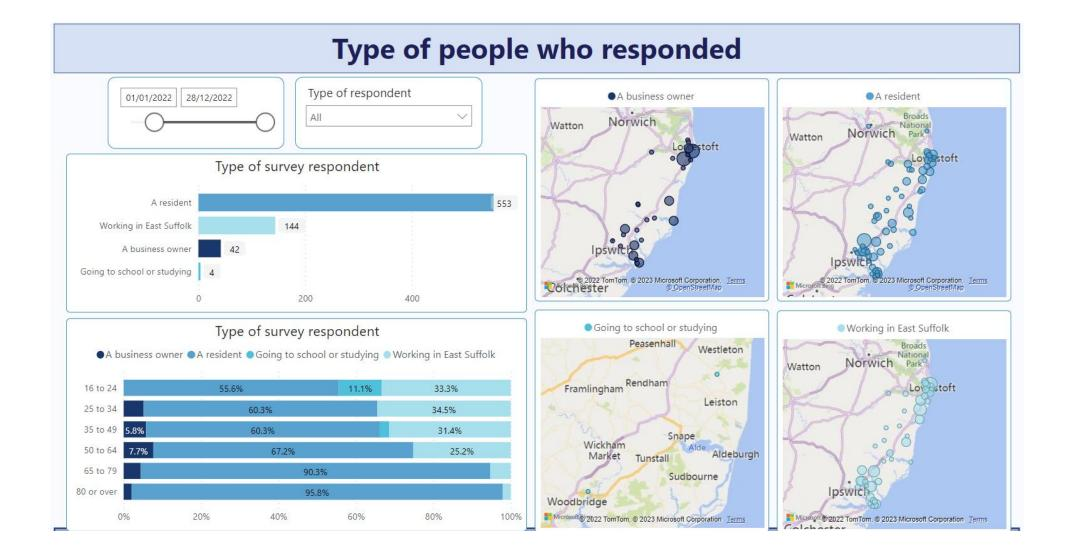
- Demographics of the survey respondents (page 2)
- The type of the survey respondents (page 3)
- Which ONE from the options below would you choose to help us close the budget gap? (page 4)
- From the following broad themes which should we spend money on? (page 5)
- We have pledged to become Carbon Neutral by 2030. Do you support additional spending to achieve this
 pledge? (page 6)
- To help fund crucial services, what level of increase of Council Tax would you consider to be fair? (page 6)
- Do you agree with the principle of us investing in land and buildings in the district to generate income for the council? (page 6)
- Do you agree with the principle of us transferring viable land and buildings to local communities to use for their own local benefit? (page 6)



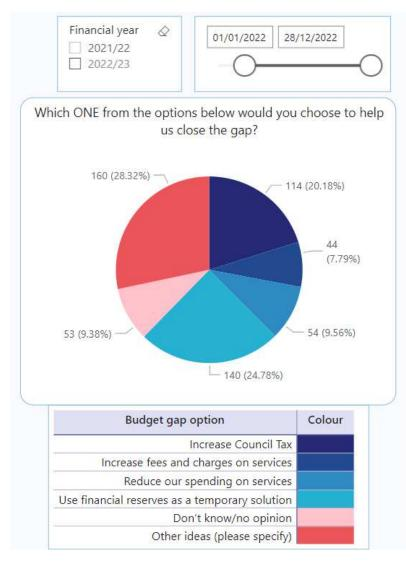
Demographics of survey respondents

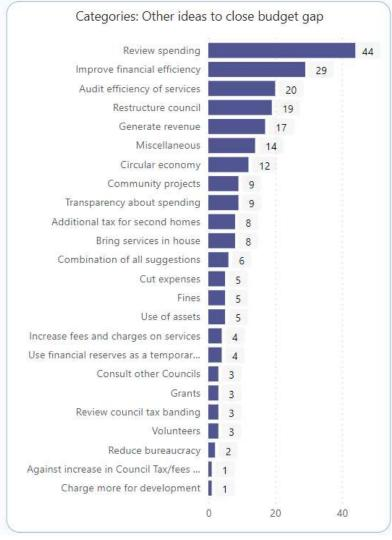






Which ONE from the options below would you choose to help us close the gap?





What should the Council spend their money on?

Financial year
2021/22
2022/23



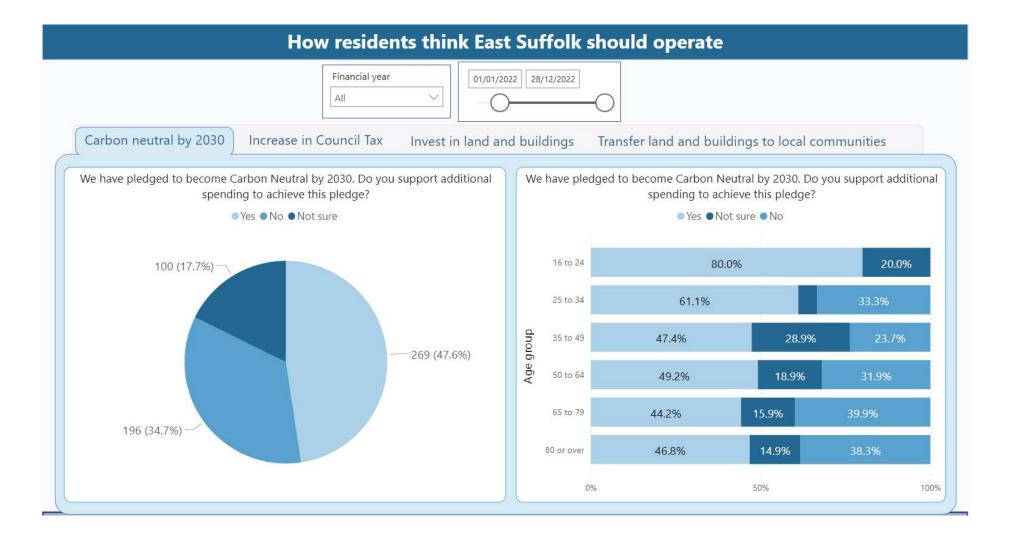
From the following broad themes which should we spend money on? (Please rank your answers - 1 being the most important and 4 the least)

Priority	1	2	3	4	Total
Caring for our environment	180	155	116	78	529
Delivering digital transformation	27	45	96	343	511
Growing and supporting our economy	170	131	149	61	511
Supporting and enabling our communities	146	184	144	40	514
Total	523	515	505	522	2065

From the following broad themes which should we spend money on? (Please rank your answers - 1 being the most important and 4 the least) (Percentage of column total)

Priority	1	2	3	4
Caring for our environment	34.4%	30.1%	23.0%	14.9%
Delivering digital transformation	5.2%	8.7%	19.0%	65.7%
Growing and supporting our economy	32.5%	25.4%	29.5%	11.7%
Supporting and enabling our communities	27.9%	35.7%	28.5%	7.7%

Age group	Priority	1	2	3	4
16 to 24	Caring for our environment	60.0%	20.0%	20.0%	
	Delivering digital transformation			20.0%	80.0%
	Growing and supporting our economy	20.0%	40.0%	20.0%	20.0%
	Supporting and enabling our communities	20.0%	40.0%	40.0%	
25 to 34	Caring for our environment	22.2%	38.9%	27.8%	11.1%
	Delivering digital transformation	2.9%	5.7%	14.3%	77.1%
	Growing and supporting our economy	31.4%	28.6%	37.1%	2.9%
	Supporting and enabling our communities	42.9%	25.7%	22.9%	8.6%
35 to 49	Caring for our environment	31.5%	32.9%	24.7%	11.0%
	Delivering digital transformation	8.1%	6.8%	17.6%	67.6%
	Growing and supporting our economy	36.1%	29.2%	26.4%	8.3%
	Supporting and enabling our communities	26.8%	29.6%	31.0%	12.7%
50 to 64	Caring for our environment	34.1%	24.0%	24.0%	17.9%
	Delivering digital transformation	3.4%	12.0%	19.4%	65.1%
	Growing and supporting our economy	37.1%	24.6%	28.0%	10.3%
	Supporting and enabling our communities	25.3%	39.3%	27.5%	7.9%
65 to 79	Caring for our environment	34.9%	30.2%	19.8%	15.1%
	Delivering digital transformation	6.1%	7.3%	19.6%	67.0%
	Growing and supporting our economy	30.2%	25.8%	29.1%	14.8%
	Supporting and enabling our communities	28.8%	36.4%	27.7%	7.1%
80 or over	Caring for our environment	42.5%	35.0%	12.5%	10.0%
	Delivering digital transformation	7.9%	7.9%	21.1%	63.2%
	Growing and supporting our economy	22.2%	19.4%	36.1%	22.2%
	Supporting and enabling our communities	33.3%	36.1%	27.8%	2.8%



How residents think East Suffolk should operate Financial year 01/01/2022 28/12/2022 V All Carbon neutral by 2030 Increase in Council Tax Transfer land and buildings to local communities Invest in land and buildings We are allowed to increase our portion of Council Tax by just under 3% without We are allowed to increase our portion of Council Tax by just under 3% without requiring a referendum. To help fund crucial services, what level of increase would requiring a referendum. To help fund crucial services, what level of increase would you consider to be fair? you consider to be fair? ● Less than 3% ● 3% ● More than 3% ● Less than 3% ● 3% ● More than 3% 16 to 24 20.0% 80.0% 139 (24.7%) -159 (28.3%) 25 to 34 36.1% 47.2% 16.7% Age group 35 to 49 36.8% 48.7% 14.5% 50 to 64 26.6% 51.1% 22.3% 65 to 79 27.4% 39.9% 32.7% 80 or over 13.3% 57.8% 28.9% 264 (47.0%) 0% 50% 100%



100%

RESIDENTS SURVEY RESULTS 2022

How residents think East Suffolk should operate Financial year 01/01/2022 28/12/2022 All Carbon neutral by 2030 Increase in Council Tax Transfer land and buildings to local communities Invest in land and buildings Do you agree with the principle of us transferring viable land and buildings to local Do you agree with the principle of us transferring viable land and buildings to communities for them to run, use and maintain for their own local benefit? local communities for them to run, use and maintain for their own local benefit? ●Yes ● Not sure ● No ● Yes ● Not sure ● No 84 (15.0%) 16 to 24 60.0% 25 to 34 75.0% 13.9% 11.1% Age group 10.5% 14.5% 35 to 49 75.0% 97 (17.3%) 50 to 64 68.5% 15.8% 65 to 79 64.1% 12.6% 380 (67.7%) 80 or over 60.9% 8.7% 30.4%

0%

50%