Item 8 - DC/22/4540/FUL

The Anchor Iken Cliff Iken Woodbridge Suffolk IP12 2EN

Extension to dwelling. 3 bay cart lodge with studio over.



Reason for Committee

The application is being presented to Planning Committee North for determination as the application was presented to the Referral Panel on 24 October 2023 and they considered that the size and scale of the extension in a prominent and sensitive location warranted further debate at Committee.

Site Location Plan





Existing north elevation – fronting the river













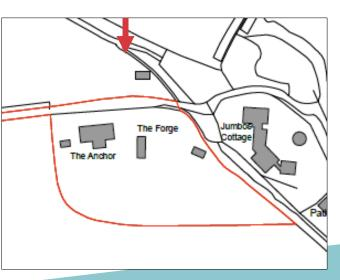




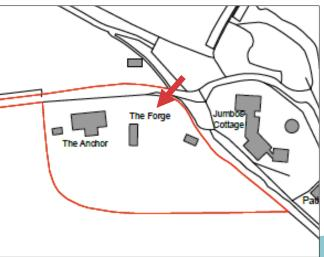






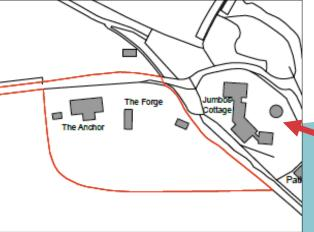






Neighbouring dwelling – Jumbo's Cottage















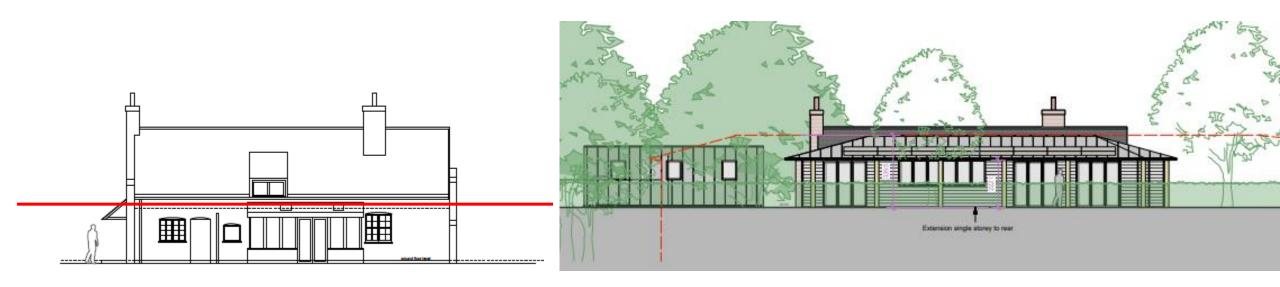
Previously proposed elevations that have been reduced in scale

Proposed block plan Lower garden area to become wildflower meadow planting All existing trees retained

Existing front Proposed front



NORTH ELEVATION



Red line shows land level at rear

Proposed Eastern side

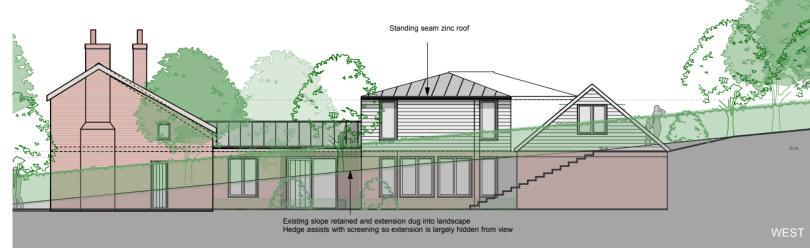


EAST ELEVATION

Existing Western side

Proposed Western side





WEST ELEVATION

Existing floor plans





Ground floor First floor

Proposed floor plans





Existing and proposed views from the public footpath in winter



Existing public footpath view



Proposed public footpath view

Recommendation

Approve, subject to controlling conditions as follows:

- Standard time limit
- Approved Plans
- Materials as submitted
- Retention of trees/hedges
- Details of any external lighting to be agreed



Source: Savills details of Jumbo's Cottage